

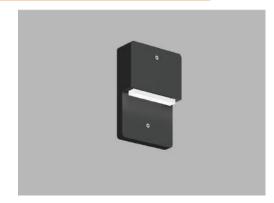


Date
Quote #
Project Name
Туре

SSL-30 - Wall Recessed

Description:

Cast aluminum housing construction with a opal acrylic drop lens (standard). Red, green, and blue LEDs available. All external hardware is stainless steel.



Name Engin		e Lumens -		CCT Electrical		Mounting Lens Patter		ern Options Finish		
	Name Light Engine		Source Lumens _{(LED)(5000K)}		Color Temp		Electrical			
	SSL-30	3W LED (Max)		422		3000K		UNV 120-277V		
						3500K		HLV 347-480V		
						4000K 5000K				
		Contact for custom		Contact for custom		Contact for custom				
	Mounting		Lens		Light Pattern		Options		Finishes	
R	Recessed in dry	OA-DL	Opal acrylic drop lens (Std)	FT Forward t	Forward throw	SF	Single fuse	Standard		
DTC		04.51						BL	Black	
RTC	Recessed in concrete	OA-FL	Opal acrylic flat lens			TP	Tamperproof hardware Tamperproof screws	WH	White	
					SG			Silver Grey		
								BZ	Bronze	
						RGBW	Programmable color changing LEDs			
								Custom		
								CC	Custom Color	
									See website for custom colors. Contact factory for physical samples.	



[•] Lumens are based on max wattage & 5000K CCT

[•] IES files available upon request

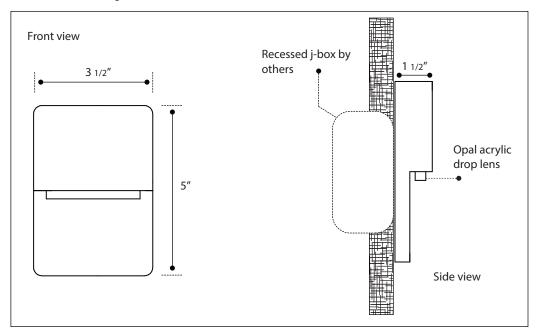
[•] Std - Standard Offering

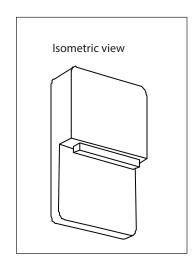




Dimensions & Mounting:

Please note that drawings are not to scale.





Listing:

Complies to CSA and UL standards.

Polar Graph:

FT

