



Date
Quote #
Project Name
Туре



SABRE - Pendant

Description:

Constructed of fabricated aluminum and an opal acrylic lens. Optionally available, with bi-pin holders for fluorescent lamps.

Name	Engine	e	Lumens	یں] - [CT Electrical	Mount	ing Lens Pa	ttern Or	otions Finish	
Name		Light Engine		Source Lumens(LED)(5000K)		Color Temp			Electrical	
SABRE		60W LED (Max)		10560		2700K		ι	UNV 120-277V	
						3000K		ŀ	ILV 347-480V	
						3500К 4000К				
							5000K			
		Contact for custom		Contact for custom		Contact for custom				
Mounting		Lens		Light Pattern		Options			Finishes	
	2X48" aircraft cables	OAL	Opal acrylic lens (Std)	EG	Encompassing glow	DM	0-10V dimming	BL	Black	
			\/	3.0.	3	DM1 1% dimming		WH	White	
							1% dimming	SG	Silver Grey	
								BZ	Bronze	

• Lumens are based on max wattage & 5000K CCT

• IES files available upon request

• Std - Standard Offering

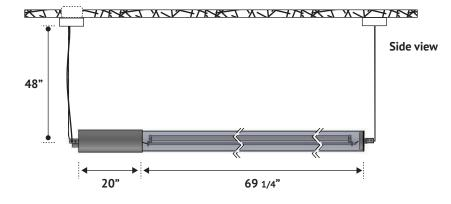







Dimensions & Mounting:

Please note that drawings are not to scale.

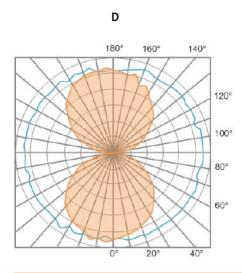




Listing:

Complies to CSA and UL standards.

Polar Graph:



Since product development is an on-going process, Solera reserves the right to change the information on this spec sheet. **Date Modified: 06-13-2023**

