



Date
Quote #
Project Name
Туре

RSQ-10 - Ceiling Recessed

Description:


Name

Fabricated aluminum housing with a drop prismatic glass lens. Galvanized steel mounting pan and junction box with snap on covers suitable for through wiring.

Engine

Lumens

Contact for custom



Options

Finish

Name	Light Engine	Source Lumens(LED)(5000K)	Color Temp	Electrical							
RSQ-10	60 LED (Max)	8166	2700K	UNV 120-277V							
			3000K	HLV 347-480V							
			3500K								
			4000K								
			5000K								

Contact for custom

CCT

Electrical

Mounting

Lens

Contact for custom

Mounting			Lens		Light Pattern		Options		Finishes	
RT	Recessed in T-Bar ceiling (Non-IC)	PR	Prismatic lens (K12) (Std)	D	Down light	TP	Tamperproof hardware	Standard	Black	
R	Recessed in solid ceiling (Non-IC)	PG	Prismatic glass lens			TS	Tamperproof screws	WH	White	
						SF	Single fuse	SG	Silver Grey	
						AEL	Quartz restrike (relay)	BZ	Bronze	
						EM	Emergency battery			
								Custom		
								CC	Custom Color	
									See website for custom colors. Contact factory for physical samples.	

- Lumens are based on max wattage & 5000K CCT
- IES files available upon request
- Std Standard Offering

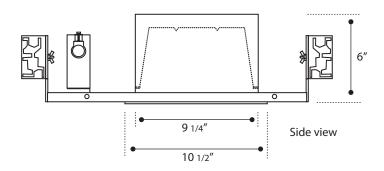


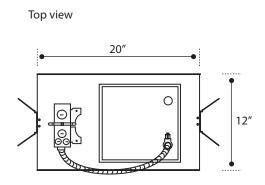


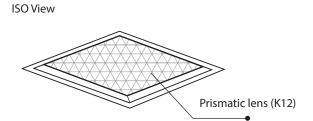


Dimensions & Mounting:

Please note that drawings are not to scale.







Listing:

Complies to CSA and UL standards.

Polar Graph:

D

