



Finish

Date
Quote #
Project Name
Туре

# LLA - Wall Recessed

#### Description:

Name

LRA is designed for step light applications. Made of fabricated aluminum and contains a tempered glass lens which is silicone sealed for weatherproofing.



		J - [		
Name	Light Engine	Source Lumens(LED)(5000K)	Color Temp	Electrical
LLA	48W LED (Max)	7357	3000K	UNV 120-277V
			3500K	HLV 347-480V
			4000K	
			5000K	

Lumens

Electrical

Mounting

Lens

		Co	ontact for custom		Contact for custom	C	ontact for custom		
Mounting		Lens		Light Pattern		Options		Finishes	
R	Recessed in dry wall	LPL	Linear prismatic lens	FT	Forward throw	SD	Step dimming	Standard	
		(	(Std)					BL	Black
RTC	Recessed in concrete	LOF	Louvered front face			MS	Motion sensor	WH	White
WM	Wall mount					TP	Tamperproof hardware	SG	Silver Grey
••••						TS	Tamperproof screws	BZ Bronze	Bronze
						EM	Emergency battery	Custom	
						SF	Single fuse	CC	Custom Color
									See website for custom colors. Contact factory for physical samples.

- Lumens are based on max wattage & 5000K CCT
- IES files available upon request
- Std Standard Offering

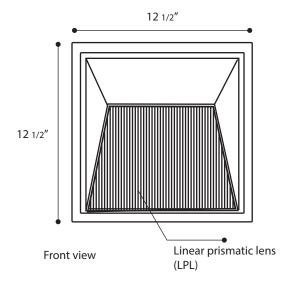


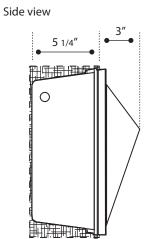


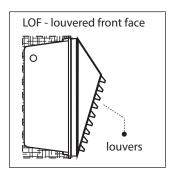


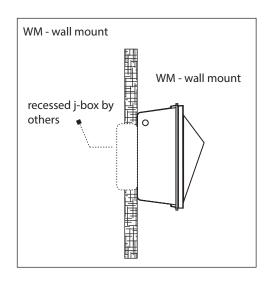
### **Dimensions & Mounting:**

Please note that drawings are not to scale.









## Listing:

Complies to CSA and UL standards.

#### Polar Graph:

