



Date	
Quote #	
Project Name	
Туре	

HO-Wall Mount

Description:

A sign light made of extruded aluminum, where the lamping module is adjustable.

Name	Engine	Lumens	ССТ	Electrical	Mounting	Lens	Pattern	Options	Finish
	-	-	-	-	-	-	-	-	-

Name	Light Engine		Source Lumens(LED)(5000K)	Color Temp	Electrical
НО	24″	24 LED (Max)	3518	3000K	UNV 120-277V
	36″	36 LED (Max)	5277		
	48″	48 LED (Max)	7040	7040 3500K	
	60″	60 LED (Max)	8796	4000K	
	72″	72 LED (Max)	10560		
	84″	84 LED (Max)	12314	5000K	
	96″	96 LED (Max)	14073		
		Contact for custom	Contact for custom	Contact for custom	

	Mounting		Lens	L	ight Pattern		Options		Finishes		
WM	Wall mount	CPL	Clear polycarbonate	D	Down light (Std)	DM	0-10V dimming	Standard			
			lens (Std)					BL	Black		
RM	Roof mount					WL	Wet location	WH	White		
								SG	Silver Grey		
						ТР	Tamperproof hardware	BZ	Bronze		
						TS	Tamperproof				
							screws	Custom			
						ADJ	Adjustable housing	CC	Custom Color		
						EM	Emergency battery		See website for custom colors. Contact factory for physical samples.		

• Lumens are based on max wattage & 5000K CCT

• IES files available upon request

Std - Standard Offering

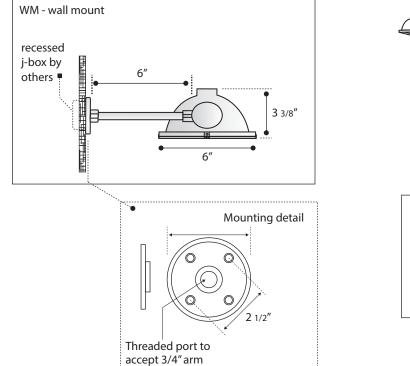


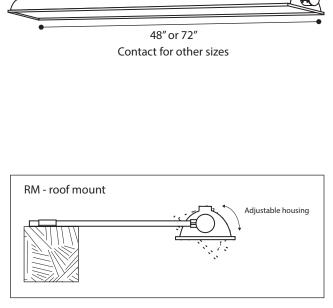




Dimensions & Mounting:

Please note that drawings are not to scale.

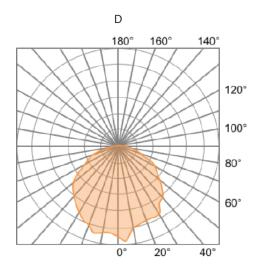




Listing:

Complies to CSA and UL standards.

Polar Graph:



Since product development is an on-going process, Solera reserves the right to change the information on this spec sheet. Date Modified: 06-15-2023

