




Date
Quote #
Project Name
Туре

# DEL-I - Wall Mount

#### Description:

DEL-I will add an aesthetically pleasing light effect to any high-end interior space. All external hardware is made of stainless steel.



Name	Engin	ne	Lumens -	CCT	Electrical -	Mounti	ng Lens Patte	ern Optio	ons Finish
	Name		Light Engine	Source	Lumens(LED)(5000K)	C	Color Temp	E	lectrical
	DEL-I-24	24	24 LED (Max)		2340		2700K	UN'	V 120-277V
	DEL-I-36	36	36 LED (Max)		3900		3000K 3500K	HL	V 347-480V
	DEL-I-48	48	48 LED (Max)		5460		4000K		
							5000K		
			Contact for custom		Contact for custom		Contact for custom		
		Lens		Light Pattern		Options		Finishes	
	Mounting		Lens	Li	ght Pattern		Options	F	inishes
WM	Mounting  Wall mount	OAL	Lens Opal acrylic lens (Std)	UD Lie	ght Pattern  Up and down light (Std)	DM	Options  0-10V dimming	Standard BL	Finishes  Black
WM		OAL	Opal acrylic lens		Up and down light	DM EM		Standard	
WM			Opal acrylic lens (Std)	UD	Up and down light (Std)		0-10V dimming	Standard BL	Black
WM			Opal acrylic lens (Std)	UD	Up and down light (Std)	EM DL	0-10V dimming Emergency battery Damp location	Standard BL WH	Black White
WM			Opal acrylic lens (Std)	UD	Up and down light (Std)	EM	0-10V dimming Emergency battery	Standard BL WH SG	Black White Silver Grey
WM			Opal acrylic lens (Std)	UD	Up and down light (Std)	EM DL	0-10V dimming Emergency battery Damp location	Standard BL WH SG	Black White Silver Grey
WM			Opal acrylic lens (Std)	UD	Up and down light (Std)	EM DL SF	0-10V dimming  Emergency battery  Damp location  Single fuse  Programmable color	Standard BL WH SG BZ	Black White Silver Grey

- Lumens are based on max wattage & 5000K CCT
- IES files available upon request
- Std Standard Offering



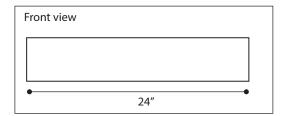
custom colors. Contact factory for physical samples.

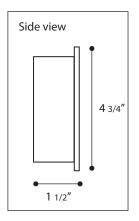


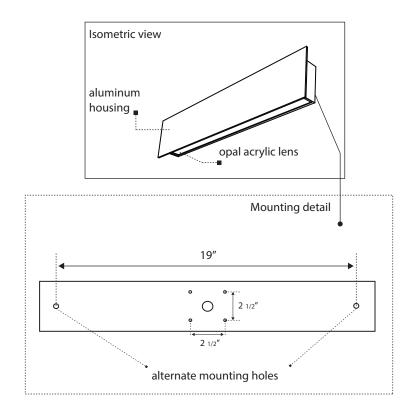


### **Dimensions & Mounting:**

Please note that drawings are not to scale.







# Listing:

Complies to CSA and UL standards.

### Polar Graph:

UD

