




Date
Quote #
Project Name
Туре

# SRB8-T - Light Column

#### Description:

Constructed of heavy duty aluminum. One piece aluminum shaft with welded edge for a flush finish. Lens frame is secured with 4 screws, where lens is silicone sealed for weather protection. All external hardware is stainless steel.



Name	Engine -	e Lumens -	CCT Electrical	Mounting Lens Pattern Options Finis		
	Name	Light Engine	Source Lumens(LED)(5000K)	Color Temp	Electrical	
	SRB8-T	36W LED (Max)	4061	3000K	UNV 120-277V	
				3500K	HLV 347-480V	
				4000K		
		5000K				
		Contact for custom	Contact for custom			
	Mounting	Lens	Light Pattern	Options	Finishes	
ABT	Anchor, bolts and template	OAL Opal acrylic lens	TY5 Type V (Std)	SD Step dimming	Standard BL Black	

ADI	template	OAL	Opai acrylic lens	113	Type v (3tu)	30	step diffilling	Standard	
	·					146		BL	Black
						MS	Motion sensor	WH	White
						SF	Single fuse	SG	Silver Grey
						TP	Tamperproof hardware	BZ	Bronze
						TS	Tamperproof screws	Custom	
								CC	Custom Color
						PC	Button photocell		See website for custom colors. Contact factory for
						GFR	Ground fault receptacle		physical samples.

- Lumens are based on max wattage & 5000K CCT
- IES files available upon request
- Std Standard Offering

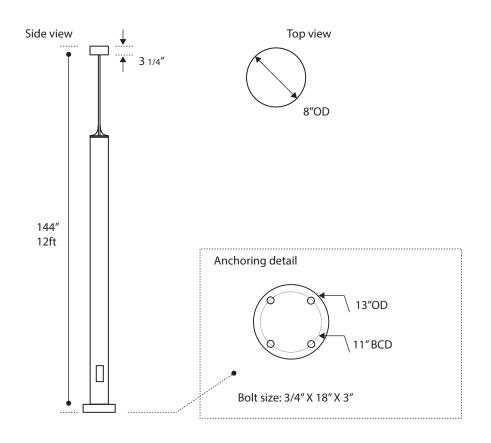


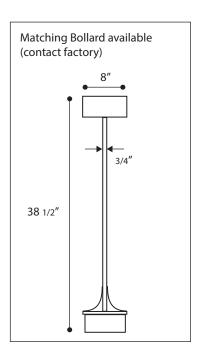




#### **Dimensions & Mounting:**

Please note that drawings are not to scale.





## Listing:

Complies to CSA and UL standards.

### Polar Graph:



