

120 Walker Drive, Brampton, Ontario, L6T 4G9 , Canada Toll Free: 1.877.765.3722 Fax: 905.457.1115 www.soleracorp.com




Date
Quote #
Project Name
Туре

SPRUCE - Wall Mount

Description:

Constructed of fabricated aluminum with a continous seamless weld and a silicone sealed lens. All external hardware is stainless steel.



Name	Engine -	e Lumens -	CCT Electrical	Mounting Lens Patt	tern Options Finish
	Name	Light Engine	Source Lumens(LED)(5000K)	Color Temp	Electrical
	SPRUCE	18W LED (Max)	2076	3000K	UNV 120-277V
				3500K	HLV 347-480V
				4000K	
				5000K	
		Contact for custom	Contact for custom	Contact for custom	
	Mounting	Lens	Light Pattern	Options	Finishes
WM	Wall mount	CPL Clear polycarbonate lens (Std)	U Up light (Std)	WL Wet location	Standard
		iens (sta)		TD	BL Black
				TP Tamperproof hardware	WH White
				TS Tamperproof	SG Silver Grey
				screws	BZ Bronze
					Custom
					CC Custom Color
					See website for custom colors. Contact factory for physical samples.

- Lumens are based on max wattage & 5000K CCT
- IES files available upon request
- Std Standard Offering

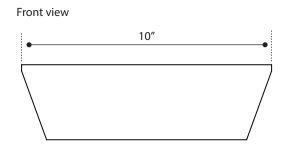


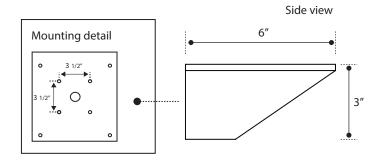


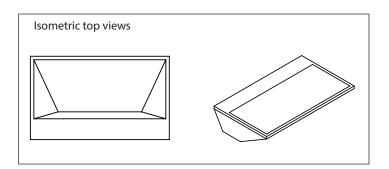


Dimensions & Mounting:

Please note that drawings are not to scale.







Listing:

Complies to CSA and UL standards.

Polar Graph:

