






Date
Quote #
Project Name
Туре

SMSL-Recessed

Description:

SMSL is a cast aluminum luminaire with a face plate. Choose between 2 styles: FF (full face) or HF (hooded face). All external hardware is stainless steel.



Name	Engine	e	Lumens -] - [CT Electrical -	Moun	ting Lens Patte	ern Optio	ons Finish	
Name		Light Engine		Source Lumens(LED)(5000K)		Color Temp		Electrical		
	SMSL-FF	10W LED (Max)		985		3000K		UNV 120-277V		
	SMSL-HF						3500K	HĽ	V 347-480V	
							4000K			
							5000K			
Contact for		ontact for custom		Contact for custom	C	Contact for custom				
	Mounting		Lens		Light Pattern		Options		Finishes	
RTC	Recessed in									
	concrete	CG	Clear glass lens (Std)	FF	Full face	SD	Step dimming	Standard		
			(Std)			SD MS	Step dimming Motion sensor	Standard BL	Black	
		CG		FF HF	Full face Hood face				Black White	
			(Std) Clear polycarbonate					BL		
			(Std) Clear polycarbonate			MS	Motion sensor	BL WH	White	
			(Std) Clear polycarbonate			MS SF	Motion sensor Single fuse Tamperproof hardware Tamperproof	BL WH SG	White Silver Grey	
			(Std) Clear polycarbonate			MS SF TP	Motion sensor Single fuse Tamperproof hardware	BL WH SG BZ	White Silver Grey	

- Lumens are based on max wattage & 5000K CCT
- IES files available upon request
- Std Standard Offering



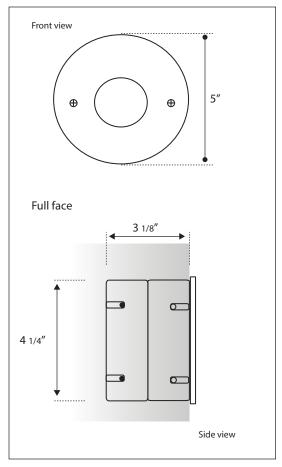
custom colors. Contact factory for physical samples.

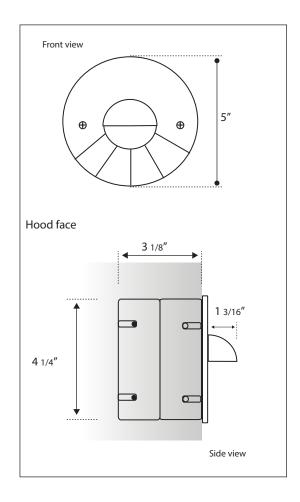




Dimensions & Mounting:

Please note that drawings are not to scale.





Listing:

Complies to CSA and UL standards.

Polar Graph:

