



| Date | |
|--------------|--|
| Quote # | |
| Project Name | |
| Туре | |

SMSL-Recessed

Description:

SMSL is a cast aluminum luminaire with a face plate. Choose between 2 styles: FF (full face) or HF (hooded face). All external hardware is stainless steel.

| Name | Engine | Lumens | ССТ | Electrical | Mounting | Lens | Pattern | Options | Finish |
|------|--------|--------|-----|------------|----------|------|---------|---------|--------|
| |] - | - | - | - | - | - |]- | - |]- |
| | | | | | | | | | |

| Name | Light Engine | Source Lumens(LED)(5000K) | Color Temp | Electrical |
|---------|---------------|---------------------------|------------|-------------------|
| SMSL-FF | 10W LED (Max) | 985 | 3000K | UNV 120-277V |
| SMSL-HF | MR16 | | 3500K | HLV 347-480V |
| | | | 4000K | TT Tri-Tap(HID) |
| | | | 5000K | MT Multi-Tap(HID) |

Contact for custom

Contact for custom

Contact for custom

| | Mounting | | Lens | Li | ight Pattern | Options | | Finishes | |
|-----|-------------------------|------|---------------------------|----|--------------|---------|-------------------------|----------|-------------|
| RTC | Recessed in concrete | CG | Clear glass lens (Std) | FF | Full face | SD | Step dimming | BL | Black |
| | | CPL | Clear polycarbonate | HF | Hood face | MS | Motion sensor | WH | White |
| | | CI L | lens | | | | . | SG | Silver Grey |
| | | | | | | SF | Single fuse | BZ | Bronze |
| | | | | | | ТР | Tamperproof hardware | | |
| | | | | | | TS | Tamperproof screws | | |

• Lumens are based on max wattage & 5000K CCT

• IES files available upon request

• Std - Standard Offering

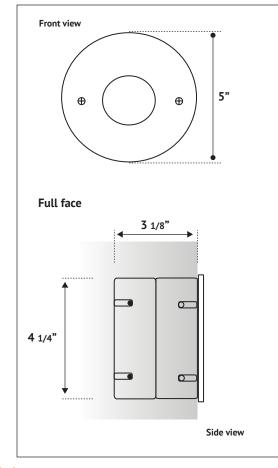


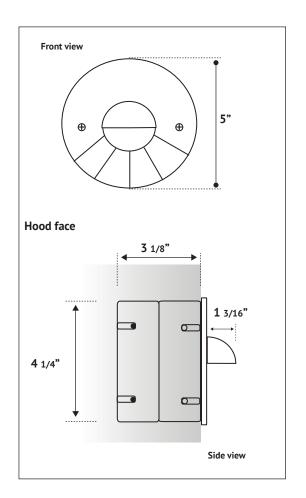




Dimensions & Mounting:

Please note that drawings are not to scale.

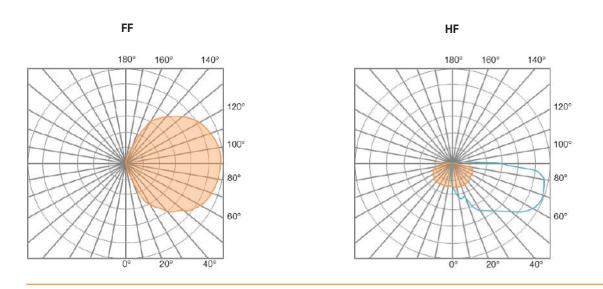




Listing:

Complies to CSA and UL standards.

Polar Graph:



Since product development is an on-going process, Solera reserves the right to change the information on this spec sheet. **Date Modified: 09-23-2019**

2