




Date
Quote #
Project Name
Туре

MRF - Wall Mount

Description:

Die cast aluminum housing with full face design. All external hardware is stainless-steel. Both sizes can be made ADA compliant.



Name Engine	e Lumens -	CCT Electrical	Mounting Lens Patter	ern Options Finish
Name	Light Engine	Source Lumens(LED)(5000K)	Color Temp	Electrical
MRF-M	M 30 LED (Max)	3900	3000K	UNV 120-277V
MRF-L	L 48 LED (Max)	6240	3500K	
			4000K	
			5000K	
	Contact for custom	Contact for custom	Contact for custom	
Mounting	Lens	Light Pattern	Options	Finishes

	Mounting		Lens		Light Pattern		Options	I	Finishes
WM	Wall mount	OPL	Opal polycarbonate lens (Std)	F	Front light	PC	Button photocell	Standard	
						SF	Single fuse	BL	Black
		PG	Prismatic glass lens			3F		WH	White
		FG	Frosted glass lens			TP	Tamperproof hardware	SG	Silver Grey
								BZ	Bronze
						TS	Tamperproof screws		
						WL	Wet location	Custom	
								CC	Custom Color
						ADA	ADA compliant (4" projection)		See website for custom colors. Contact factory for physical samples.

- Lumens are based on max wattage & 5000K CCT
- IES files available upon request
- Std Standard Offering



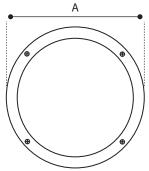




Dimensions & Mounting:

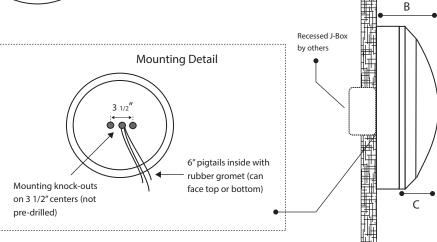
Please note that drawings are not to scale.

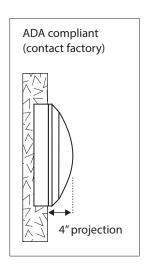
Front view



	А	В	С
MRF-M	10 1/2"	4"	4"
MRF-L	14"	5″	4"

Side view





Listing:

Complies to CSA and UL standards.

Polar Graph:

F

