




Date
Quote #
Project Name
Туре

MRC - Wall Mount

Description:

Die cast aluminum housing with a cut-off design. All external hardware is stainless-steel. Both sizes can be made ADA compliant.



Name	Engine -	e	Lumens -	ССТ	Electrical	Mount	ing Lens Patt	ern Opti	ons Finish
	Name	L	ight Engine	Source Lur	nens(LED)(5000K)		Color Temp		Electrical
	MRC-M	М	30 LED (Max)	39	00		3000K	U	NV 120-277V
	MRC-L	L	48 LED (Max)	624	10	3500K		HLV 347-480V	
					4000K				
							5000K		
			ontact for custom	Contact for custom		Contact for custom			
	Mounting		Lens	Light Pattern		Options			Finishes
WM	Wall mount	OPL	Opal polycarbonate lens (Std)	F Fron	t light	PC	Button photocell	Standard	
			(5ta)			C.F.	Single fuse	BL	Black
		PG	Prismatic glass lens			SF		WH	White
						TP Tamperproof hardware		SG	Silver Grey
		FG	Frosted glass lens				nardware		
		FG	Frosted glass lens			TS	Tamperproof screws	BZ	Bronze

ADA

ADA compliant

(4" projection)

- Lumens are based on max wattage & 5000K CCT
- IES files available upon request
- Std Standard Offering



Custom Color

See website for custom colors. Contact factory for physical samples.

Custom

CC

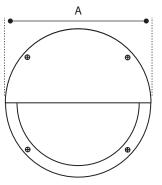




Dimensions & Mounting:

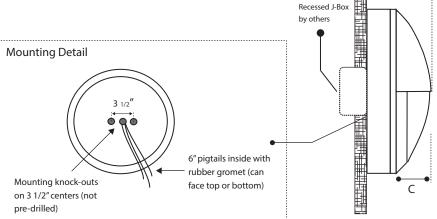
Please note that drawings are not to scale.

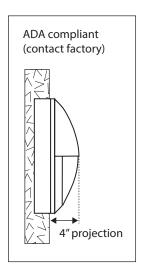
Front view



	А	В	С
MRC-M	MRC-M 10 1/2"		4"
MRC-L	14"	5″	4"

Side view B





Listing:

Complies to CSA and UL standards.

Polar Graph:

F

