




Date
Quote #
Project Name
Туре

MAG - Pendant

Description:

Rectilinear luminaire with a drop down acrylic lens (1 1/2" thick). Can be suspended with aricraft cables or recessed in dry ceiling.



Name	Engine	Lumens	CCT	Electrical	Mounting	Lens	Pattern	Options	Finish	
	-	-	-] -	-	-		-	-	
				. —		· ——				

Name	Light Engine		Source Lumens(LED)(5000K)	Color Temp	Electrical	
MAG-24	24	18 LED (Max)	3168	2700K	UNV 120-277V	
MAG-36	36	24 LED (Max)	4224	3000K	HLV 347-480V	
MAG-48	48	44 LED (Max)	7040	3500K 4000K		
MAG-60	60	56 LED (Max)	9152	5000K		
MAG-72	72	68 LED (Max)	11264			
MAG-96	96	80 LED (Max)	14080			
		Contact for custom	Contact for custom	Contact for custom		

Mounting		Lens		Light Pattern		Options		Finishes	
2AC48	2X48" aircraft cables	OAL	Opal acrylic lens	D	Down light	DM	0-10V dimming	Standard	
	cables							BL	Black
R	Recessed in dry ceiling	CAL	Clear acrylic lens			DM1	1% dimming	WH	White
		FAL	Frosted acrylic lens			EM	Emergency battery	SG	Silver Grey
						SF	Single fuse	BZ	Bronze
						RB	Remote	Custom	
							ballast/driver	CC	Custom Color

- Lumens are based on max wattage & 5000K CCT
- IES files available upon request
- Std Standard Offering



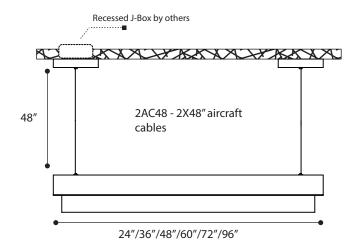
See website for custom colors. Contact factory for physical samples.

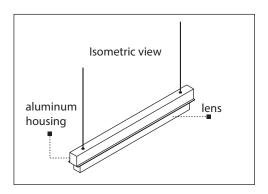


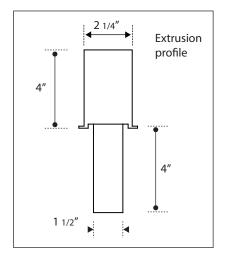


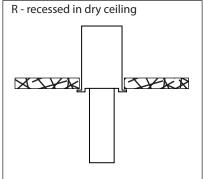
Dimensions & Mounting:

Please note that drawings are not to scale.









Listing:

Complies to CSA and UL standards.

Polar Graph:

