



Date
Quote #
Project Name
Туре

CORVUS - Wall Mount

Description:

Compact wall mount luminaire. Cast aluminum housing with silicone sealed lens. All external hardware is stainless-steel.

Name Engine	e Lumens	CCT Electrical	Mounting Lens Patte	ern Options Finish
Name	Light Engine	Source Lumens(LED)(5000K)	Color Temp	Electrical

CORVUS	3W LED (Max)	528	3000K	UNV 120-277V
			3500K	HLV 347-480V
			4000K	
			5000K	

Contact for custom Contact for custom

Contact for custom

Mounting		Lens		Light Pattern		Options		Finishes	
WM	Wall mount	OPL	Opal polycarbonate	FT	Forward throw	SD	Step dimming	Standard	
R	Recessed in dry wall	lens Recessed in dry wall MS Mc	S Motion sensor	BL	Black				
n	Recessed in dry wall					CIVI	Motion School	WH	White
RTC	Recessed in concrete					SF	Single fuse	SG	Silver Grey
						TP	Tamperproof hardware	BZ	Bronze
						TS	Tamperproof screws	Custom	
						RGBW		CC	Custom Color
				changing LEDs		See website for custom colors. Contact factory for physical samples.			

Lumens are based on max wattage & 5000K CCT

• IES files available upon request

Std - Standard Offering



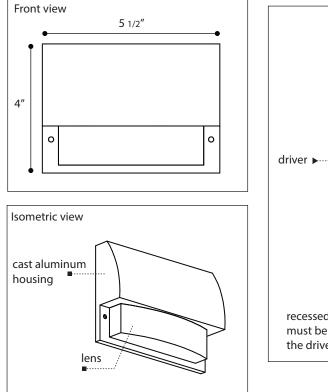
1

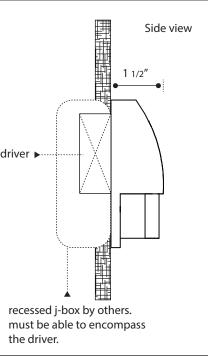




Dimensions & Mounting:

Please note that drawings are not to scale.

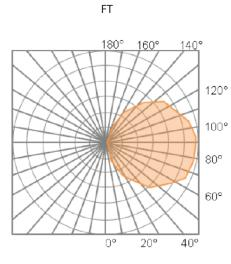




Listing:

Complies to CSA and UL standards.

Polar Graph:



Since product development is an on-going process, Solera reserves the right to change the information on this spec sheet. Date Modified: 06-15-2023

