



Date	
Quote #	
Project Name	
Туре	



COMAC - Wall Mount

Description:

COMAC is an adjustable wall mount luminaire. The door frame design also offers ease of maintenance. Available with a Lexan Lens for vandal proof applications.

Name	Engine	Lumens	CCT	Electrical	Mounting	Lens	Pattern	Options	Finish
	-				-	-]- 🕅	-]-
								L	

Name	Light Engine	Source Lumens(LED)(5000K)	Color Temp	Electrical
COMAC	30W LED (Max)	3900	3000K	UNV 120-277V
			3500K	HLV 347-480V
			4000K	
			5000K	

Contact for custom Contact for custom Contact for custom

Mounting		Lens	Light Pattern		Options		Finishes		
WM	Wall mount	CPL	Clear polycarbonate lens	U	Up light (Std)	TP	Tamperproof hardware	Standard	
			16115	UD	Up and down light		Hardware	BL	Black
		CG	Clear glass lens	00	(comes with down light window)	TS	Tamperproof screws	WH	White
		LE	Lexan lens (vandal proof)			SF	Single fuse	SG	Silver Grey
			p			WL	. Wet location	ΒZ	Bronze

Custom

CC Custom Color

> See website for custom colors. Contact factory for physical samples.

• Lumens are based on max wattage & 5000K CCT

• IES files available upon request

Std - Standard Offering

Since product development is an on-going process, Solera reserves the right to change the information on this spec sheet. Date Modified: 06-15-2023

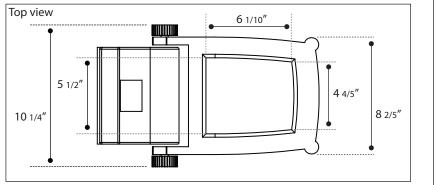


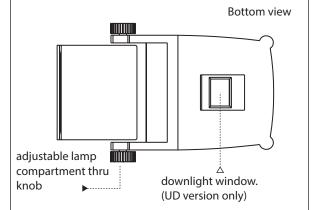


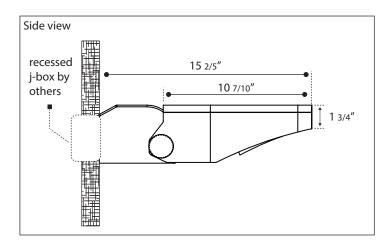


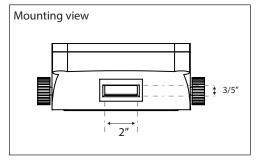
Dimensions & Mounting:

Please note that drawings are not to scale.









Listing:

Complies to CSA and UL standards.

Polar Graph:

