(Solera	CUSTOM ARCHITECTURAL LIGHTING • 120 WALKER DRIVE, BRAMPTO
----------------	---

Date:
Туре:
Project:
BORNA POST TOP / WALL MOUNT / PENDANT

Classic design with modern LED lighting technology. This octagonal luminaire has a gothic style using heavy wall aluminum castings. Can be mounted on top of pole; hung by chain; and wall mounted.



Name	Height (in inches)	Lamping	Lumens*	Color Temperature	E	Electrical		Mounting Options
BORNA	18 22 29	32W LED 48 W LED 69 W LED	5312 7968 10624	5000K 4000K 3500K 3000K	UNV HLV	120-277V 347-480V	PT WM CHAIN	Post top Wall mounted Hung from ceiling by chain

Contact factory for other mounting options.

						<u>see roles &</u>	bases into on website.
	Lens		Light Pattern		Options		Finishes
OPL	Opal lens (Std)	TY5	Type 5 distribution (Std)	ВА	Fixed single banner arm	BL	Black
	. , ,		,, , , , ,	2XBA	Fixed double banner arms, indicate distance	BZ WH	Bronze White
				CUSTOM	Custom pole configuration, contact Factory	SG	Silver Grey
				DM	0-10V dimming		
				PC	Button photocell, voltage specific	CC	Custom Color
				RGBW	Programmable color changing LED		
							t factory for varying finishes. finishes info on website

^{*}Lumens are based on Max Wattage and 5000K CCT

Std – Standard Offering

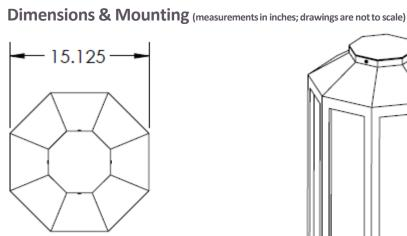
BORNA-	-	-	-	-	-	-	-	-

Customization Notes:

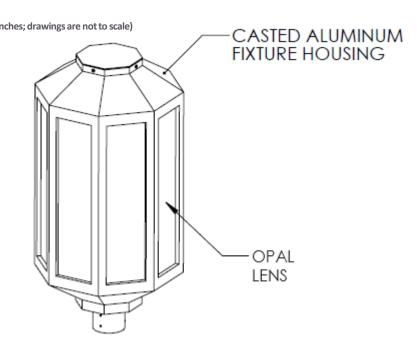
▶▶▶ Info on this spec sheet will change without notice as product development is an ongoing process.

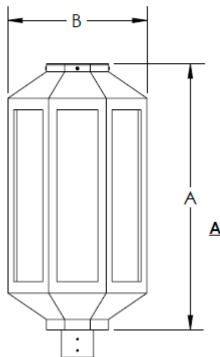
^{*}Specific IES Files available upon request





TOP VIEW

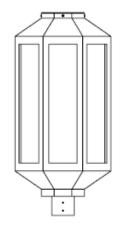


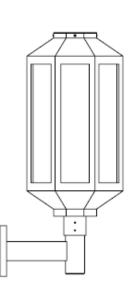


FRONT VIEW

FIXTURE	DIM-A	DIM-B
BORNA-18	18.00''	9.75"
BORNA-22	22.00''	11.75"
BORNA-29	29.00''	15.25''

AVAILABLE MOUNTING OPTIONS:







BORNA-POST TOP

BORNA-WM

BORNA-CHAIN MOUNT